











Saab

Motor-Typ motor-type type de moteur	ccm	Zyl. cyl. cyl.	Leistung power puissance	Modell model modèle	Baujahr year année	Bohrung bore percée	Höhe height épais.	Typ type type	GPR-Nr GPR-No réf. GPR
Motor Z 1.8 XE	1796	4	92 kW 125 PS	9-3	04 -	80,50	1,20 1,20 2,00	910 NIT S 931 P 777 NIT S	 700 015 2868
Motor B 258 I	24980	6	125 kW 170 PS	900	93-98	81,60	1,50 1,50 3,00	910 IF CR S 931 FE 777 CR S	 700 015 2869
Dieselmotor Z 19 DTH Z 19 DTJ	1910	4	88 - 110 kW 120 - 150 PS	9-3	08 -	82,00	2,00 2,00 2,00	910 CR S 911 FE 947 EX NIT S	 700 015 2870
Dieselmotor Y 2.2 DTH	2171	4	88 - 92 kW 120 - 125 PS	9-3	00 -	84,00	1,75 1,75 3,00	910 IF CR S+ 931 P 947 EX NIT+	 700 015 2871
Motor B 207 R	1998	4	154 kW 210 PS	9-3	02 -	86,00	1,20 1,50 2,50	910 NIT S 931 FE 777 NIT S	 700 015 2872
Motor X 30 XE	2962	V6	147 kW (200 PS)	9000 CD, 9-5 3.0 V 6 t SE		86,00	1,50 1,50 3,00	910 IF CR S 931 P 777 CR S	 700 015 2873
Motor B 205 E	1984	4	140 kW (190 PS)	9000	96-	90,00	1,50 1,50	910 IF CR S 931 P	 700 015 2874
Motor B 235 E B 235 R	2290	4	125 - 169 kW (170 - 230 PS)	9000, 9-5 Turbo	96-		2,50	777 CR S	 700 015 2875
Motor B 20, B 201 B 202	1985	4	128,5 kW (175 PS)	900 Turbo	86-93	90,00	1,75 2,00 4,00	910 IF CR+ 930 FE 777 CR S	 700 015 2875
Motor B 204 B 206	1985	4	94 kW (128 PS)	9000	94 -	90,00	1,75 2,00 3,00	910 IF CR+ 930 FE 777 CR S	 700 015 2876
Motor B 234 B 234 I B 234 L	2290	4	107 - 143 kW 146 - 194 PS	900, 9000 Turbo	89 - 98				