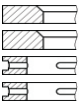
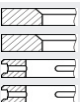




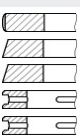


Bedford

Motor-Typ motor-type type de moteur	ccm	Zyl. cyl. cyl.	Leistung power puissance	Modell model modèle	Baujahr year année	Bohrung bore percée	Höhe height épais.	Typ type type	GPR-Nr GPR-No réf. GPR
Dieselmotor 214.7	3519	6	63,5 kW (86 PS)	J2LC2, J5LC2, C4LC1/LC2, C5LC2, J2LC7, J4LC1, KBC2-A, KCC2, KKC2, KDLC2, KELK2, KDSC2, EDGO-A, EDLO		85,73	2,38 2,38 4,74 4,74	910 IF P 910 IF P 946 P 946 P	 700 015 1119
Dieselmotor 300	4927	6	99,5 kW (135 PS)	RLC 3 (C 3, D 3, S 3-Baureihen), J 6 SC 3, J 6 LC 3, KFSC 3, KFLC 3, BLHC 3, KDSC 3, KDLC 3, KELC 3, KGLC 3, EFM 2, EFM 3, EFN 3	-57	98,43	2,38 2,38 4,74 4,74	910 IF P 910 IF P 948 FE 948 FE	 700 015 1120
Dieselmotor 200	3285	4	48 kW (65 PS)	RLC3, C3, D3, S3-Baureihe		98,43	2,38 2,38	910 IF CR 910 IF P	 700 015 1121
Dieselmotor 300	4927	6	73,5/ 99,5 kW (100/135 PS)				2,38 2,38 4,74 4,74	910 IF P 948 FE 948 FE	 700 015 1121
Dieselmotor 10, 220	3611	4	49/52/ 54,4 kW (67/71/ 74 PS)	KCC 10, KBC 10, KAC 10	61-74	103,19	2,38 2,38	910 IF FE 910 IF FE	 700 015 1122
Dieselmotor 5, J 330	5417	6	73,5/78,7/ 82 kW (100/107/ 112 PS)	KF-LC 5, KD-SL 5, KD-LC 5, KE-LC 5, KF-SC 5, KG-SC 5, KG-LC 5, EJM 2, EJM 3, EJM 3, EFR 1, EJR 3, DJM 2, DJM 3, DJN 3	61-83		2,38 4,74 4,74	910 IF FE 948 FE 948 FE	 700 015 1122
Dieselmotor 466, 70	7634	6	88-105 kW (120-143 PS)	ERT 2/3/4/6, ERV 1/2/3/7, KHTC 70, EPR 1, EPR 3, KHMC 70, KHLC 70, KHEC 70, KGSC 60, KGLC 60, EMT 2, EMT 3, EMV, HMX, KMX	67-75	115,89	2,38 2,38 2,38 4,74 4,74	910 CR+ 911 FE 911 FE 948 FE 948 FE	 700 015 1123